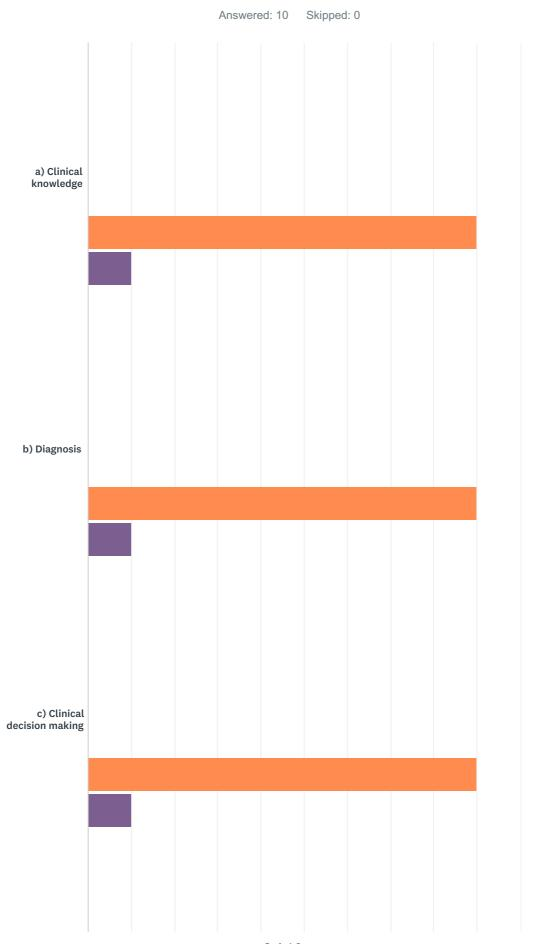
Q1 x

Answered: 10 Skipped: 0

ANSWER CHOICES	RESPONSES	
Please write today's date here:	100.00%	10

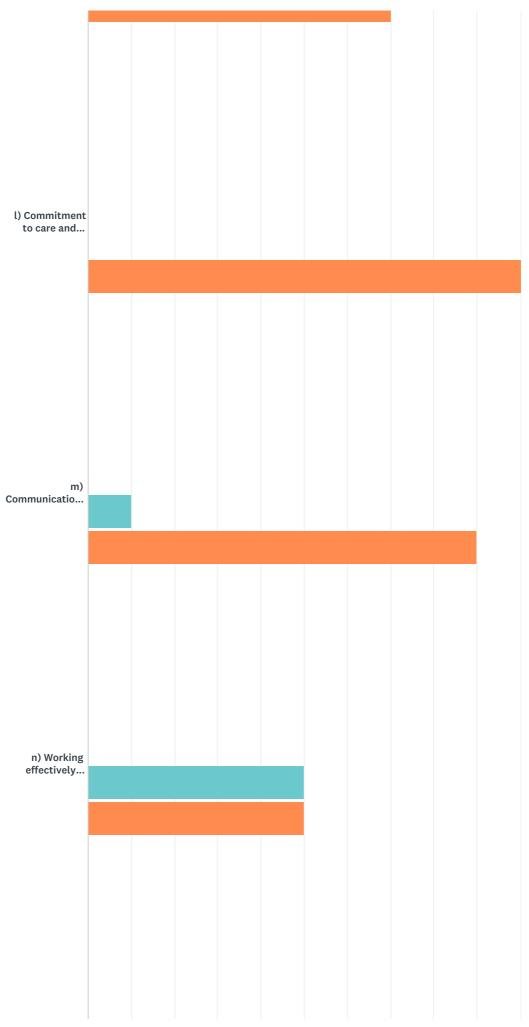
#	PLEASE WRITE TODAY'S DATE HERE:	DATE
1	11/12/2017	12/11/2017 1:36 PM
2	04/12/2017	12/4/2017 9:51 PM
3	02/12/2017	12/2/2017 6:01 PM
4	01/12/2017	12/1/2017 7:05 PM
5	01/12/2017	12/1/2017 11:40 AM
6	29/11/2017	11/30/2017 4:41 PM
7	29/11/2017	11/29/2017 1:42 PM
8	29/11/2017	11/29/2017 12:27 PM
9	29/11/2017	11/29/2017 11:40 AM
10	29/11/2017	11/29/2017 11:39 AM

Q2 Please rate your colleague in each of the following areas by ticking one box in each line.



Miss Anita Hazari - Colleague 360 Questionnaire d) Treatment (including... e) Prescribing f) Medical record keeping g) Recognising and working...

Miss Anita Hazari - Colleague 360 Questionnaire h) Keeping knowledge an... i) Reviewing and reflecti... j) Teaching (students,... k) Supervising colleagues



Miss Anita Hazari - Colleague 360 Questionnaire o) Effective time management

40%

0%

10%

20%

30%



50%

60%

70%

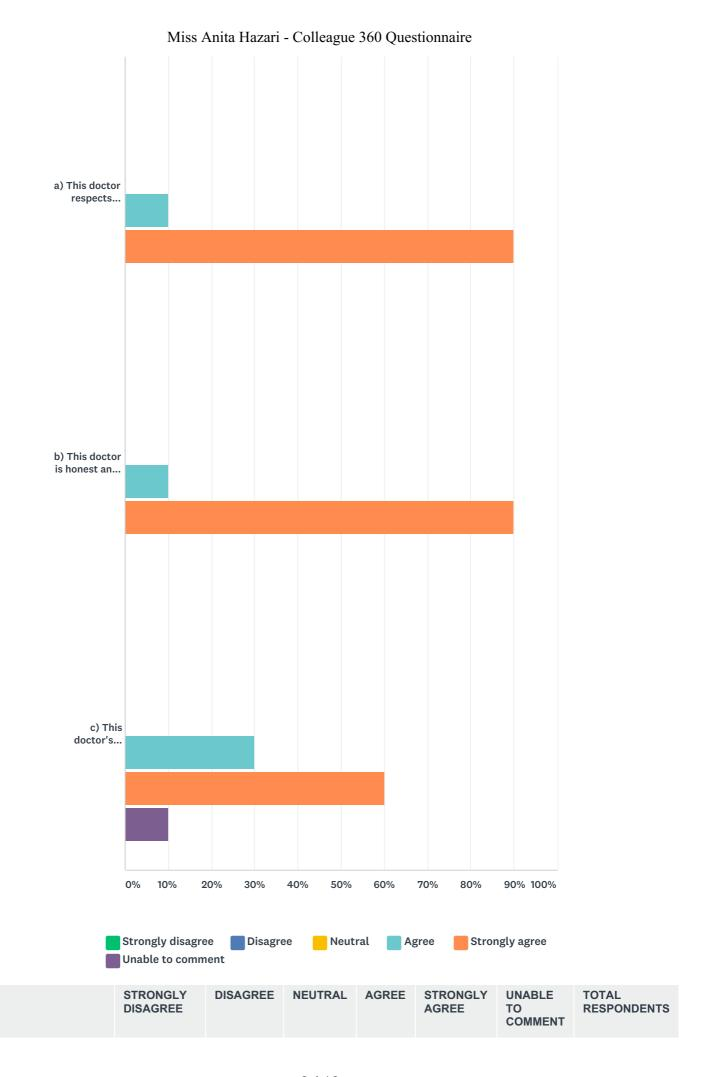
80%

90% 100%

	POOR	LESS THAN SATISFACTORY	SATISFACTORY	GOOD	VERY GOOD	UNABLE TO COMMENT	TOTAL RESPONDENTS
a) Clinical knowledge	0.00%	0.00%	0.00%	0.00%	90.00%	10.00% 1	10
b) Diagnosis	0.00%	0.00% 0	0.00% 0	0.00%	90.00% 9	10.00% 1	10
c) Clinical decision making	0.00%	0.00% 0	0.00% 0	0.00%	90.00% 9	10.00% 1	10
d) Treatment (including practical procedures)	0.00%	0.00% 0	0.00% 0	0.00%	100.00% 10	0.00%	10
e) Prescribing	0.00%	0.00% 0	0.00%	0.00%	30.00% 3	70.00% 7	10
f) Medical record keeping	0.00%	0.00% 0	0.00%	0.00%	80.00% 8	20.00%	10
g) Recognising and working within limitations	0.00%	0.00% 0	0.00%	0.00%	90.00%	10.00% 1	10
h) Keeping knowledge and skills up to date	0.00%	0.00% 0	0.00%	0.00%	90.00%	10.00% 1	10
i) Reviewing and reflecting on own performance	0.00%	0.00%	0.00%	10.00% 1	60.00% 6	30.00% 3	10
j) Teaching (students, trainees, others)	0.00%	0.00%	0.00%	20.00%	80.00% 8	0.00%	10
k) Supervising colleagues	0.00%	0.00% 0	0.00%	30.00%	70.00% 7	0.00%	10
I) Commitment to care and wellbeing of patients	0.00%	0.00% 0	0.00%	0.00%	100.00% 10	0.00%	10
m) Communication with patients and relatives	0.00%	0.00% 0	0.00%	10.00% 1	90.00%	0.00%	10
n) Working effectively with colleagues	0.00%	0.00%	0.00%	50.00% 5	50.00% 5	0.00%	10
o) Effective time management	0.00%	0.00% 0	0.00%	0.00%	100.00% 9	0.00%	9

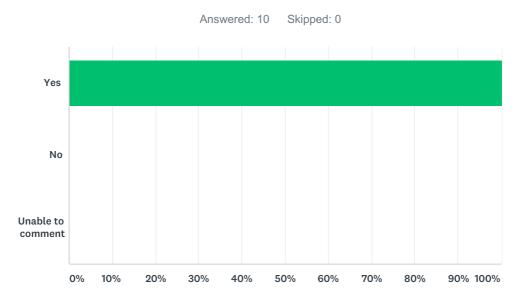
Q3 Please decide how far you agree with the following statements by ticking one box in each line.

Answered: 10 Skipped: 0



a) This doctor respects patient confidentiality	0.00%	0.00%	0.00%	10.00% 1	90.00% 9	0.00%	10
b) This doctor is honest and trustworthy	0.00% 0	0.00%	0.00%	10.00% 1	90.00%	0.00%	10
c) This doctor's performance is not impaired by ill health	0.00%	0.00%	0.00%	30.00%	60.00% 6	10.00% 1	10

Q4 This doctor is fit to practise medicine



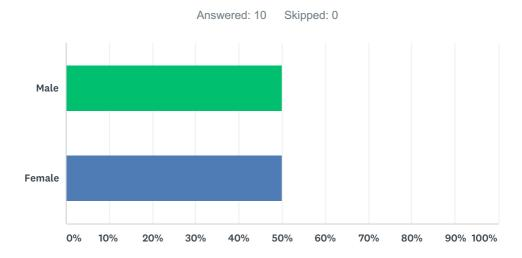
ANSWER CHOICES	RESPONSES	
Yes	100.00%	10
No	0.00%	0
Unable to comment	0.00%	0
Total Respondents: 10		

Q5 Please add any other comments you want to make about this doctor. Please note: No one will be identified when this information is given back to the doctor.

Answered: 7 Skipped: 3

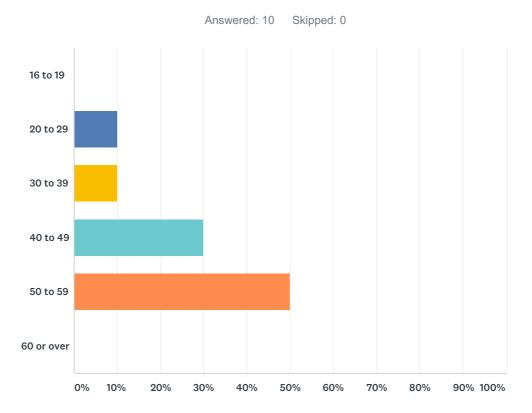
#	RESPONSES	DATE
1	Anita takes her role very seriously and i believe leads by example and from the front. One always knows what's expected and if needed guided on how to do it. I find Anita very supportive.	12/11/2017 2:09 PM
2	The patient, their welfare and needs are always the highest priority to Miss Hazari. There is no question, or worry, however small, that she will not listen to and discuss.	12/1/2017 7:13 PM
3	A fine role model for surgical trainees: technically excellent, trusted by patients and relatives, with high standards for clinical practice and behaviour. A natural leader.	12/1/2017 11:51 AM
4	Clear communication	11/30/2017 4:45 PM
5	If any of my family needed treatment, I would hope they received it from someone as committed and skillful as Ms Hazari.	11/29/2017 1:45 PM
6	My observations have always been of a committed and skilled Dr, offering training to juniors at every opportunity	11/29/2017 12:29 PM
7	Anita Hazari is a fantastic colleague to work with, she is kind, considerate, knowledgeable and always puts the patient first. It is a pleasure to work alongside her.	11/29/2017 11:41 AM

Q6 Are You:



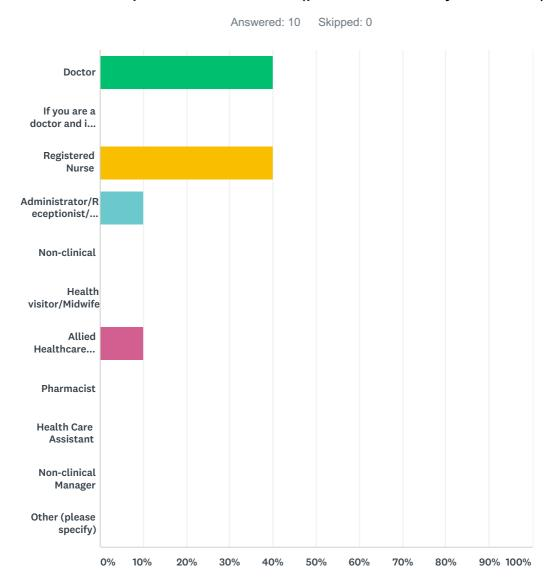
ANSWER CHOICES	RESPONSES	
Male	50.00%	5
Female	50.00%	5
Total Respondents: 10		

Q7 Age:



ANSWER CHOICES	RESPONSES	
16 to 19	0.00%	0
20 to 29	10.00%	1
30 to 39	10.00%	1
40 to 49	30.00%	3
50 to 59	50.00%	5
60 or over	0.00%	0
Total Respondents: 10		

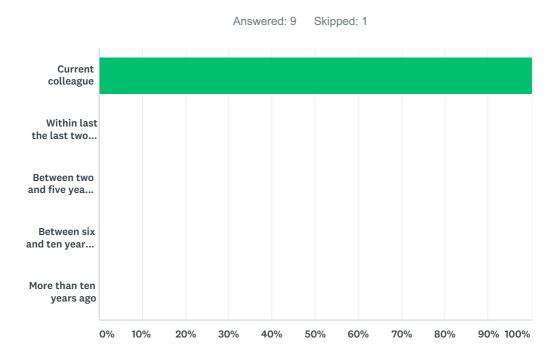
Q8 Your professional role (please tick only one box)



ANSWER CHOICES	RESPONSES	
Doctor	40.00%	4
If you are a doctor and in a training grade, please also tick here	0.00%	0
Registered Nurse	40.00%	4
Administrator/Receptionist/Secretary	10.00%	1
Non-clinical	0.00%	0
Health visitor/Midwife	0.00%	0
Allied Healthcare Professional	10.00%	1
Pharmacist	0.00%	0
Health Care Assistant	0.00%	0
Non-clinical Manager	0.00%	0
Other (please specify)	0.00%	0
Total Respondents: 10		

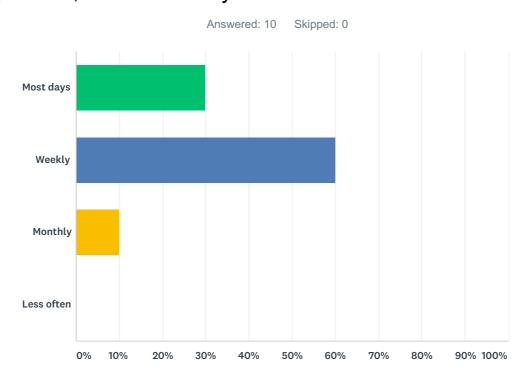
#	OTHER (PLEASE SPECIFY)	DATE
	There are no responses.	

Q9 How recently have you been familiar with this doctor's clinical practice?



ANSWER CHOICES	RESPONSES	
Current colleague	100.00%	9
Within last the last two years	0.00%	0
Between two and five years ago	0.00%	0
Between six and ten years ago	0.00%	0
More than ten years ago	0.00%	0
Total Respondents: 9		

Q10 During this period of your familiarity with this doctor's clinical practice, how often did you have contact with the doctor?



ANSWER CHOICES	RESPONSES	
Most days	30.00%	3
Weekly	60.00%	6
Monthly	10.00%	1
Less often	0.00%	0
Total Respondents: 10		

Q11 What is your ethnic group?

Answered: 10 Skipped: 0



ANSWER CHOICES	RESPONSES	
White British	100.00%	10
White Irish	0.00%	0
any other white background	0.00%	0
Mixed white and black Caribbean	0.00%	0

Mixed white and black African	0.00%	0
Mixed White and Asian	0.00%	0
any other mixed background	0.00%	0
Asian Indian	0.00%	0
Asian Pakistani	0.00%	0
Asian Bangladeshi	0.00%	0
any other Asian background	0.00%	0
Black Caribbean	0.00%	0
Black African	0.00%	0
any other black background	0.00%	0
Chinese	0.00%	0
Any other ethnic group	0.00%	0
Total Respondents: 10		